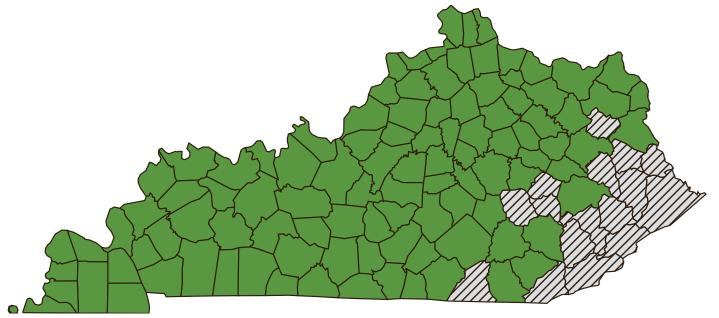
# KENTUCKY IMPORTANT DATES Corn



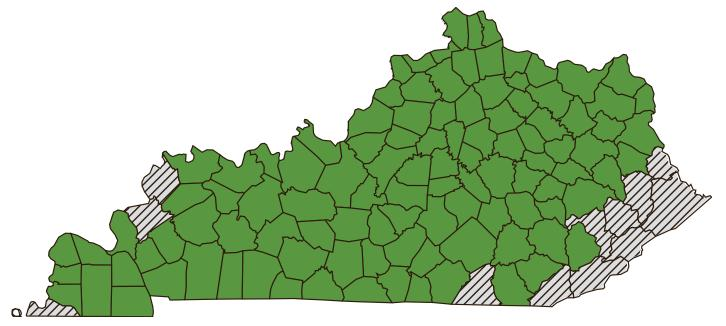
| EARLIEST      | FINAL PLANTING |
|---------------|----------------|
| Planting date | Date           |
| 4/1           | 5/31           |

\*End of Late Planting Period 6/15

| IMPORTANT DATES      |                |  |
|----------------------|----------------|--|
| Sales Closing        | 3/15           |  |
| Acreage Reporting    | 7/15           |  |
| Production Reporting | 4/29           |  |
| Billing Date         | 8/15           |  |
| End of Insurance     | 12/10          |  |
| Plan                 | RP, RP-HPE, YP |  |



## KENTUCKY IMPORTANT DATES Burley Tobacco



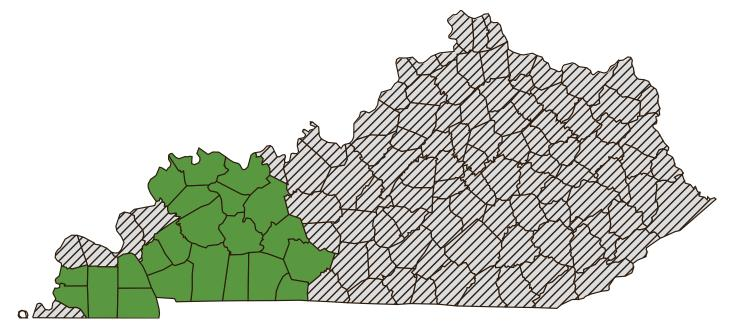
| EARLIEST      | FINAL PLANTING |
|---------------|----------------|
| Planting date | Date           |
|               | 6/20           |

\*End of Late Planting Period 7/5

| IMPORTANT DATES      |      |
|----------------------|------|
| Sales Closing        | 3/15 |
| Acreage Reporting    | 7/15 |
| Production Reporting | 4/29 |
| Billing Date         | 1/1  |
| End of Insurance     | 2/28 |
| Plan                 | APH  |



### KENTUCKY IMPORTANT DATES Dark Air Tobacco



| EARLIEST PLANTING | FINAL PLANTING |
|-------------------|----------------|
| Date              | Date           |
|                   | 6/20           |

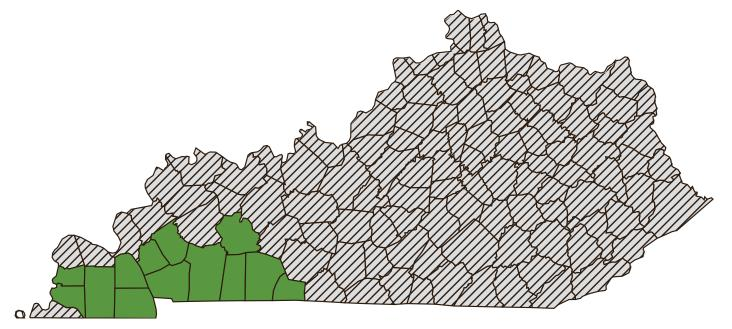
\*End of Late Planting Period 7/5

| IMPORTANT DATES      |       |
|----------------------|-------|
| Sales Closing        | 3/15  |
| Acreage Reporting    | 7/15  |
| Production Reporting | 4/29  |
| Billing Date         | 1/1   |
| End of Insurance     | 3/15* |
| Plan                 | APH   |

\*Daviess, Henderson, Hopkins, McLean, Ohio, and Webster County have End of Insurance date of  $2/28\,$ 



### KENTUCKY IMPORTANT DATES FIRE CURED TOBACCO



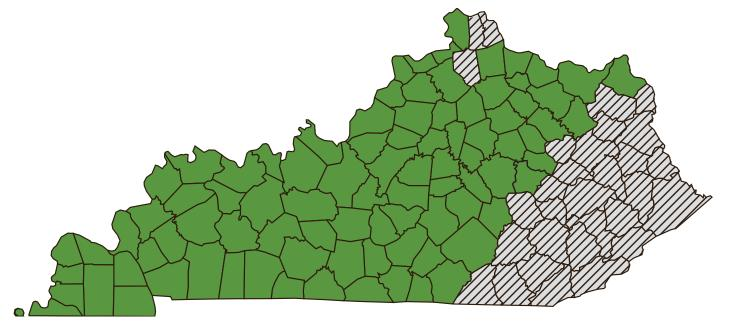
| EARLIEST PLANTING | FINAL PLANTING |
|-------------------|----------------|
| Date              | Date           |
|                   | 6/20           |

\*End of Late Planting Period 7/5

| IMPORTANT DATES      |      |
|----------------------|------|
| Sales Closing        | 3/15 |
| Acreage Reporting    | 7/15 |
| Production Reporting | 4/29 |
| Billing Date         | 1/1  |
| End of Insurance     | 4/15 |
| Plan                 | APH  |



## KENTUCKY IMPORTANT DATES Fac soybeans



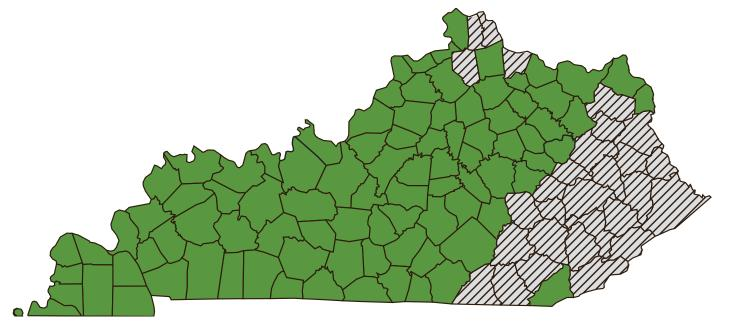
| EARLIEST      | FINAL PLANTING |
|---------------|----------------|
| Planting date | Date           |
| 4/15          | 6/25           |

\*End of Late Planting Period 7/15

| IMPORTANT DATES      |                |  |
|----------------------|----------------|--|
| Sales Closing        | 3/15           |  |
| Acreage Reporting    | 7/15           |  |
| Production Reporting | 4/29           |  |
| Billing Date         | 8/15           |  |
| End of Insurance     | 12/10          |  |
| Plan                 | RP, RP-HPE, YP |  |



## KENTUCKY IMPORTANT DATES NFAC SOYBEANS



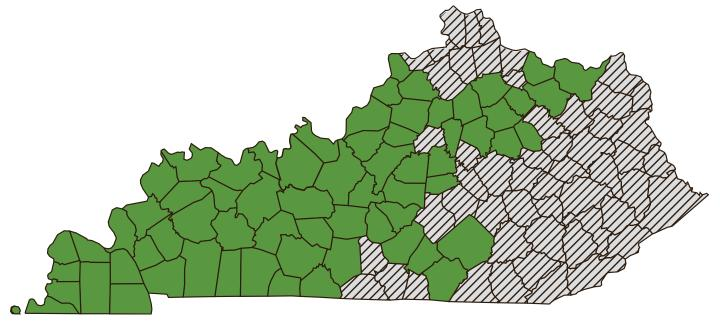
| EARLIEST      | FINAL PLANTING |
|---------------|----------------|
| Planting date | Date           |
| 4/15          | 6/15           |

\*End of Late Planting Period 7/10

| IMPORTANT DATES      |                |  |
|----------------------|----------------|--|
| Sales Closing        | 3/15           |  |
| Acreage Reporting    | 7/15           |  |
| Production Reporting | 4/29           |  |
| Billing Date         | 8/15           |  |
| End of Insurance     | 12/10          |  |
| Plan                 | RP, RP-HPE, YP |  |



## KENTUCKY IMPORTANT DATES WHEAT



| EARLIEST      | FINAL PLANTING |
|---------------|----------------|
| Planting date | Date           |
|               | 11/20          |

| IMPORTANT DATES      |                |
|----------------------|----------------|
| Sales Closing        | 9/30           |
| Acreage Reporting    | 12/15          |
| Production Reporting | 11/14          |
| Billing Date         | 7/1            |
| End of Insurance     | 7/31           |
| Plan                 | RP, RP-HPE, YP |

