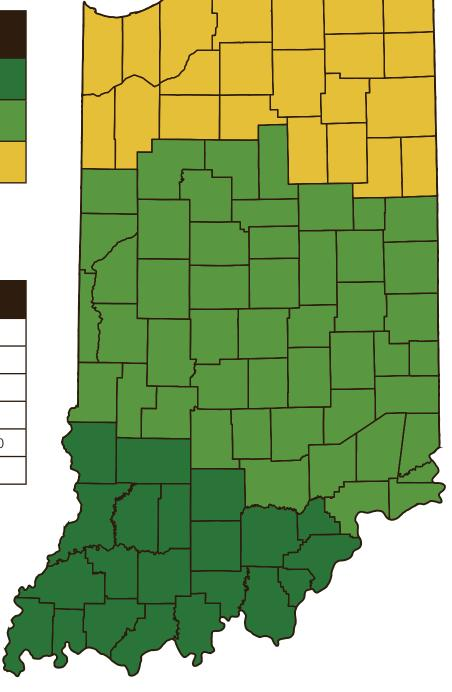
CORN

| EARLIEST Planting date | FINAL PLANTING Date |
|---------------------------|------------------------|
| 4/1 | 6/5 |
| 4/5 | 6/5 |
| 4/10 | 6/5 |

^{*}End of Late Planting Period 6/25

| IMPORTANT DATES | |
|----------------------|----------------|
| Sales Closing | 3/15 |
| Acreage Reporting | 7/15 |
| Production Reporting | 4/29 |
| Billing Date | 8/15 |
| End of Insurance | 12/10 |
| Plan | RP, RP-HPE, YP |





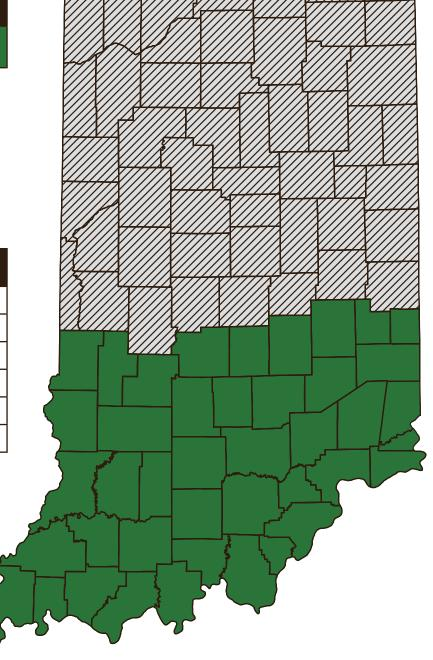
SOYBEAN

FAC IRRIGATED AND NON-IRRIGATED

| EARLIEST | FINAL PLANTING |
|---------------|----------------|
| Planting date | Date |
| 4/5 | 7/5 |

^{*}End of Late Planting Period 7/15

| IMPORTANT DATES | |
|----------------------|----------------|
| Sales Closing | 3/15 |
| Acreage Reporting | 7/15 |
| Production Reporting | 4/29 |
| Billing Date | 8/15 |
| End of Insurance | 12/10 |
| Plan | RP, RP-HPE, YP |





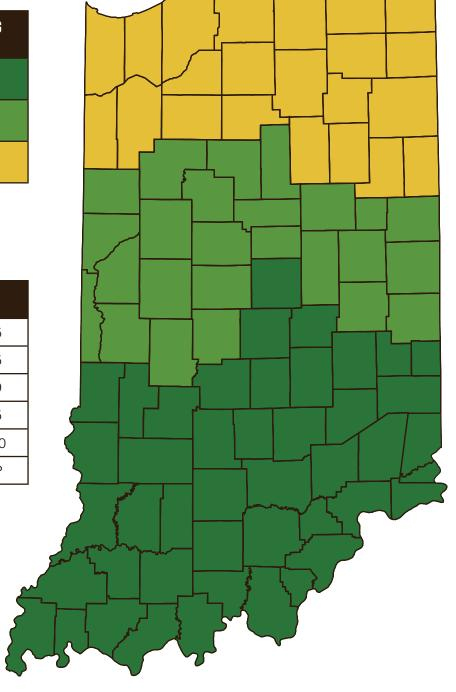
SOYBEAN

NFAC IRRIGATED AND NON-IRRIGATED

| EARLIEST Planting date | FINAL PLANTING Date |
|---------------------------|------------------------|
| 4/5 | 6/20 |
| 4/10 | 6/20 |
| 4/15 | 6/20 |

^{*}End of Late Planting Period 7/15

| IMPORTANT DATES | |
|----------------------|----------------|
| Sales Closing | 3/15 |
| Acreage Reporting | 7/15 |
| Production Reporting | 4/29 |
| Billing Date | 8/15 |
| End of Insurance | 12/10 |
| Plan | RP, RP-HPE, YP |





WHEAT

| EARLIEST Planting date | FINAL PLANTING Date |
|---------------------------|------------------------|
| | 10/25 |
| | 11/5 |

| IMPORTANT DATES | |
|----------------------|----------------|
| Sales Closing | 9/30 |
| Acreage Reporting | 12/15 |
| Production Reporting | 11/14 |
| Billing Date | 7/1 |
| End of Insurance | 10/31 |
| Plan | RP, RP-HPE, YP |

